

Malaysia Company Update

18 March 2016

Consumer Non-cyclical | Packaging

Buy (Maintained)

Target Price: MYR13.05
Price: MYR11.54
Market Cap: USD648m

Bloomberg Ticker: SCI MK

Share Data

Avg Daily Turnover (MYR/USD)	2.88m/0.68m
52-wk Price low/high (MYR)	6.58 - 11.5
Free Float (%)	28
Shares outstanding (m)	228
Estimated Return	13%

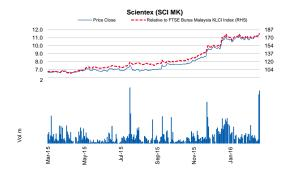
Shareholders (%)

Scientex Holdings SB	21.7
Scientex Leasing SB	10.2
Lim Teck Meng	8.3

Share Performance (%)

	YID	1m	3m	6m	12m
Absolute	18.4	5.7	26.1	64.2	70.7
Relative	17.8	3.4	23.3	62.9	75.4

Source: Bloomberg



Source: Bloomberg

		Core roll	ing P/E (x)		
14					
13					
12			~		
11		M.			
10		/ ~~			
9	\vee \vee				
8					
7					
6					
Jan-13	Jan-14	Jan-15	Jan-16	Jan-17	

Source: Bloomberg

Scientex

Come Onboard a Profit Expansion Ride

We are excited about Scientex's multi-year expansion in its consumer packaging division which would more than quadruple its initial capacity by the end of 2016 and drive a 3-year earnings CAGR of 35% in FY15-18F. Maintain BUY with a SOP-derived MYR13.05 TP (from MYR10.68, 13% upside) as we revise up our sales volume assumptions for its packaging division to account for a higher average utilisation rate of 80% for FY16.

Fast and furious. Already the largest stretch film manufacturer in Asia and amongst the top three globally, Scientex is now embarking on a capacity expansion spree to grow its consumer packaging capacity through a series of acquisitions and organic expansions. We continue to highlight Scientex's impressive feat in building up its consumer packaging to 146,400 tonnes by end-2016, from just 30,000 tonnes in 2014 (CAGR of +121%).

Exciting market opportunities. Scientex's strategy to ramp up production of its BOPP film capacity by ten-fold bears favourable market opportunities as the bulk of the supply catered for local demand is currently imported. We think that the demand for such film would be anchored by its wide application across the F&B, electrical and electronics and pharmaceutical industries. Scientex's maiden venture into the CPP film production would also allow it to cross-sell the new product to its existing clientele due to the complementary nature of its products.

Focus on affordable homes. While the property sector remains soft, we think that management's focus on affordable housing could help to anchor earnings, as demand for this segment is more resilient. For FY16, management has targeted to launch around MYR600m worth of projects, which includes the rollout of the first phase of development on its recently acquired land in Pulai, Johor. These affordable homes are estimated to range between MYR200,000-400,000 per unit.

Maintain BUY. We raise our forecast by 5-17% for FY16-18 to account for a higher sales tonnage as we turn more confident on management's guidance to deliver on the guided sales volume. We have also put in a place a higher RNAV discount of 40% (from 30%) to account for the softer property market in Johor. We raise our SOP-derived TP to MYR13.05, valuing its manufacturing segment using DCF (WACC: 8%, terminal growth:2%) and the property segment based on a 40% discount to RNAV (from 30%) to account for the softer sentiment in the property market.

Forecasts and Valuations	Jul-14	Jul-15	Jul-16F	Jul-17F	Jul-18F
Total turnover (MYRm)	1,590	1,802	2,536	3,271	3,687
Reported net profit (MYRm)	148	158	244	326	385
Recurring net profit (MYRm)	146	158	244	326	385
Recurring net profit growth (%)	19.1	8.5	54.1	33.7	18.2
Recurring EPS (MYR)	0.66	0.70	1.07	1.43	1.69
DPS (MYR)	0.21	0.22	0.32	0.43	0.51
Recurring P/E (x)	17.5	16.5	10.8	8.1	6.8
P/B (x)	3.58	2.77	2.37	1.97	1.64
P/CF (x)	16.6	24.2	10.3	7.5	6.1
Dividend Yield (%)	1.8	1.9	2.8	3.7	4.4
EV/EBITDA (x)	11.5	14.7	7.5	5.4	4.2
Return on average equity (%)	22.1	19.1	23.7	26.6	26.1
Net debt to equity (%)	34.9	13.4	16.9	3.9	net cash
Our vs consensus EPS (adjusted) (%)			6.0	8.6	13.2

Source: Company data, RHB

Analyst
Christine Chua
+603 9207 7620
christine.chua@rhbgroup.com

Jul-16F

Jul-17F

Jul-18F

Financial Exhibits

Profit & Loss (MYRm)	Jul-14	Jul-15	Jul-16F	Jul-17F	Jul-18F
Total turnover	1,590	1,802	2,536	3,271	3,687
Cost of sales	(1,274)	(1,414)	(1,978)	(2,553)	(2,885)
Gross profit	316	388	557	718	802
Gen & admin expenses	(91)	(117)	(165)	(196)	(210)
Selling expenses	(41)	(52)	(75)	(95)	(96)
Other operating costs	5	6	9	11	13
Operating profit	190	225	327	438	509
EBITDA	243	186	380	503	578
Depreciation of fixed assets	(53)	39	(52)	(64)	(69)
Operating profit	190	225	327	438	509
Net income from investments	4	4	3	4	4
Interest expense	(7)	(8)	(7)	(10)	(3)
Pre-tax profit	186	221	323	432	510
Taxation	(35)	(59)	(74)	(99)	(117)
Minority interests	(3)	(4)	(5)	(7)	(8)
Reported net profit	148	158	244	326	385
Recurring net profit	146	158	244	326	385

Operating profit	190	225	327	438	509
Depreciation & amortisation	53	(39)	52	64	69
Change in working capital	(36)	(34)	(50)	(51)	(29)
Other operating cash flow	(17)	-	-	-	-
Operating cash flow	190	152	329	452	549
Tax paid	(37)	(44)	(74)	(99)	(117)
Cash flow from operations	154	108	255	352	431
Capex	(66)	(100)	(240)	(100)	(70)
Other investing cash flow	(84)	63	(0)	-	-
Cash flow from investing activities	(149)	(37)	(240)	(100)	(70)
Dividends paid	(58)	(48)	(73)	(98)	(115)
Increase in debt	(8)	(121)	247	(30)	(10)
Other financing cash flow	(7)	23	(7)	(10)	(3)
Cash flow from financing activities	(73)	(146)	167	(138)	(128)
Cash at beginning of period	152	84	91	273	387
Total cash generated	(68)	(75)	182	114	233
Implied cash at end of period	84	9	273	387	620

Jul-14

Jul-15

Source: Company data, RHB

Source: Company data, RHB

Cash flow (MYRm)

Key Ratios	Jul-14	Jul-15	Jul-16F	Jul-17F	Jul-18F
Revenue growth (%)	29.4	13.3	40.7	29.0	12.7
Operating profit growth (%)	29.8	18.6	45.4	33.9	16.1
Recurring net profit growth (%)	19.1	8.5	54.1	33.7	18.2
Recurrent EPS growth (%)	16.3	6.2	52.4	33.7	18.2
Gross margin (%)	19.9	21.5	22.0	21.9	21.7
Operating EBITDA margin (%)	15.3	10.3	15.0	15.4	15.7
Operating margin (%)	11.9	12.5	12.9	13.4	13.8
Recurring net profit margin (%)	9.2	8.8	9.6	10.0	10.4
Return on average assets (%)	11.1	10.4	12.8	13.9	14.4
Return on average equity (%)	22.1	19.1	23.7	26.6	26.1
Net debt to equity (%)	34.9	13.4	16.9	3.9	(11.1)
Interest cover (x)	27	27	49	44	184
Capex/Free cash flow (%)	42.8	92.7	94.1	28.4	16.2
BVPS (MYR)	3.22	4.17	4.87	5.87	7.05
DPS (MYR)	0.21	0.22	0.32	0.43	0.51
Dividend payout ratio (%)	31.3	31.4	30.0	30.0	30.0
Free cash flow per share (MYR)	0.40	0.03	0.07	1.10	1.58

Balance Sheet (MYRm)	Jul-14	Jul-15	Jul-16F	Jul-17F	Jul-18F
Total cash and equivalents	84	91	273	387	620
Inventories	109	112	141	182	206
Accounts receivable	243	322	458	591	667
Other current assets	105	136	136	136	136
Total current assets	541	661	1,009	1,297	1,629
Total investments	47	66	68	72	76
Tangible fixed assets	813	911	1,099	1,134	1,135
Total non-current assets	860	977	1,167	1,207	1,211
Total assets	1,400	1,638	2,176	2,504	2,840
Short-term debt	263	150	236	221	216
Accounts payable	272	308	424	547	616
Other current liabilities	11	42	42	42	42
Total current liabilities	547	500	702	810	874
Total long-term debt	78	76	236	221	216
Other liabilities	41	57	57	57	57
Total non-current liabilities	118	133	294	279	274
Total liabilities	665	633	996	1,088	1,148
Share capital	115	115	115	115	115
Retained earnings reserve	-	-	171	399	668
Other reserves	598	827	827	827	827
Shareholders' equity	713	942	1,113	1,341	1,610
Minority interests	23	63	68	74	82
Other equity	0	-	-	-	-
Total equity	735	1,005	1,180	1,415	1,693

Source: Company data, RHB

Source: Company data, RHB

Total liabilities & equity

Revenue growth vs Recurring net profit growth

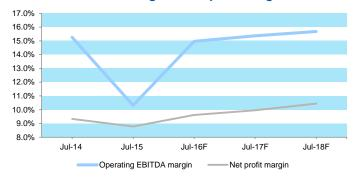


Source: Company data, RHB

EBITDA margin vs Net profit margin

1,638

2,176



Source: Company data, RHB



Come Onboard a Profit Expansion Ride

Expansion-powered growth

We continue to highlight Scientex's impressive feat in building up its consumer packaging capacity through a series of acquisitions and organic expansion. By end-2016, Scientex's consumer packaging division capacity could reach 146,400 tonnes, from just 30,000 tonnes in 2014 (+121% CAGR).

We learned that Scientex's planned capacity expansion is well on track, as guided by management. For its Polythylene (PE) division, two of the three lines have already been installed in its Rawang plant. A commercial production run of the PE lines is expected to start approximately at the end-FY16/early-FY17. This would bring its total PE capacity to 74,400 tonnes in 2016, from just 24,000 tonnes in 2014 (CAGR: +76%).

Exciting market potential for BOPP and CPP films

The construction of its new biaxially oriented polypropylene (BOPP) plant facility would catapult Scientex's existing BOPP capacity by ten-fold to 60,000 tonnes pa. We think Scientex's venture into BOPP production bears exciting market opportunities as the bulk of the supply catered for local demand is currently imported.

We think Scientex is well-positioned to gain a market share among BOPP film users as it enjoys the advantage of:

- i) Quicker delivery times compared to imported films, and
- More competitive pricing due to the economies of scales compared to other smaller players.

Scientex's new cast polypropylene (CPP) film plant in Malacca is already up and running since 2H 2015 and marks the group's entry into the CPP film-making business. CPP film is the inner sealing layer in a lamination-based packaging. It complements the group's existing products ie PE and BOPP films, which form the protective inner and outer layers of a flexible packaging respectively. The complementary function of the CPP films would allow the group to leverage on its existing clientele in Malaysia and South-East Asia to cross-sell its products.

Focus on affordable housing in FY16

While the property market remains soft, we think that management's strategy to focus on landed affordable housing would help to anchor earnings. In FY16, Scientex is targeting to launch around MYR600m worth of projects (FY15: MYR667.4m), which would include the rollout of the first phase of development of its recently acquired land in Pulai, Johor. The development would be centred on affordable homes with an estimated price range of MYR200,000-400,000 per unit. This would help to recoup the land cost of its 326-acres of land in Pulai, Johor acquired at MYR219m in 2015, which was partly financed by internal funds and the issuance of a *sukuk murabahah*. We also understand that the demand for its Rumah Mampu Milik Johor (RMMJ) priced between MYR80,000-MYR180,000 per unit, launched in May 2015, has also been resilient.

Figure 1: SOP-derived TP

Divisions	Method	Valuation (MYRm)
Manufacturing	DCF (WACC: 8%)	2,413.4
Property	RNAV (Discount of 40%)	568.8
Total Equity Value		2,982.2
No. of shares (m)		228.4
TP per share (MYR)	13.05

Source: RHB



Figure 2: Scientex's DCF valuation for manufacturing segment

	FY16F	FY17F	FY18F	FY19F	FY20F	FY21F	FY22F	FY23F	FY24F	
Free cash flow to firm (FCFF)	(31.7)	59.4	126.3	173.8	185.6	181.9	190.3	200.3	204.9	
PV of FCFF	(30.1)	51.1	98.2	122.1	117.9	104.4	98.7	94.0	86.9	
Sum of PV of FCFF	827.3									
Terminal Value	3,778									
PV of Terminal Value	1,829									
Firm value	2,656.70									
Net debt (1QFY16)	(243)									
Equity Value	2,413.4									
WACC computation										
Risk free rate	4.3%									
Market risk premium	6.7%									
Beta	0.7									
Cost of Equity	9.3%									
Cost of debt (after-tax)	3.8%									
WACC `	8%									
Implied FY17F P/E	14.8	_								

Source: RHB estimates

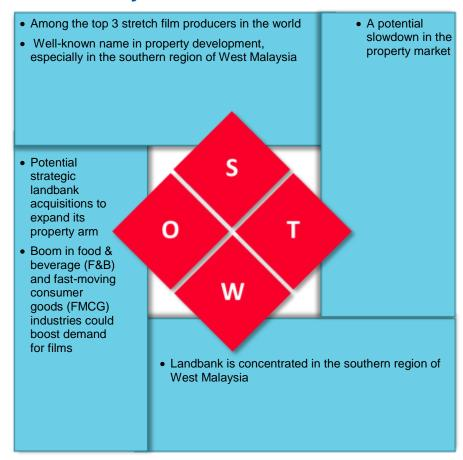
Figure 3: Peer comparison

Company	Bloomberg Rec		TP	Price	Mkt Cap	P/	E (x)	P/B	V(x)	DY	(%)	ROE	Ξ (%)	3-Yr fwd CAGR
	Ticker		MYR	MYR	(MYRm)	FY16	FY17	FY16	FY17	FY16	FY17	FY16	FY17	
Local peers														
Thong Guan Industries	TGI MK	Neutral	2.94	3.23	340.0	10.0	13.2	1.2	1.1	4.3	2.4	11.6	8.8	0.3
BP Plastics	BPP MK	NR	NR	1.66	311.5	13.8	11.1	1.98	1.98	4.5	5.5	13.8	6.5	n.a.
Daibochi	DPP MK	Sell	1.65	2.18	595.7	15.0	18.8	3.12	2.92	3.0	3.2	16.1	16.1	2.4
Average					415.7	12.9	14.3	2.1	2.0	3.9	3.7	13.8	10.5	1.3
Scientex	SCI MK	Buy	13.05	11.54	2651	10.8	8.1	2.4	2.0	2.8	3.7	23.7	26.6	0.3

Data as of March 17, 2016 Source: RHB, Bloomberg



SWOT Analysis



Recommendation Chart



Source: RHB, Bloomberg

Date	Recommendation	Target Price	Price
2015-12-18	Buy	10.7	9.5
2015-09-30	Buy	8.3	7.1
2015-08-06	Buy	8.8	7.5
2015-06-30	Buy	7.9	6.9
2015-03-24	Buy	8.2	6.6
2014-12-18	Buy	8.6	7.0
2014-09-25	Buy	8.6	7.1
2014-08-10	Buy	7.2	6.0
2014-03-21	Buy	7.2	5.8
2014-03-12	Buy	6.4	5.7

Source: RHB, Bloomberg



Consumer Non-cyclical | Packaging

RHB Guide to Investment Ratings

Buy: Share price may exceed 10% over the next 12 months

Trading Buy: Share price may exceed 15% over the next 3 months, however longer-term outlook remains uncertain

Neutral: Share price may fall within the range of +/- 10% over the next 12 months **Take Profit:** Target price has been attained. Look to accumulate at lower levels

Sell: Share price may fall by more than 10% over the next 12 months

Not Rated: Stock is not within regular research coverage

Investment Research Disclaimers

RHB has issued this report for information purposes only. This report is intended for circulation amongst RHB and its affiliates' clients generally or such persons as may be deemed eligible by RHB to receive this report and does not have regard to the specific investment objectives, financial situation and the particular needs of any specific person who may receive this report. This report is not intended, and should not under any circumstances be construed as, an offer or a solicitation of an offer to buy or sell the securities referred to herein or any related financial instruments.

This report may further consist of, whether in whole or in part, summaries, research, compilations, extracts or analysis that has been prepared by RHB's strategic, joint venture and/or business partners. No representation or warranty (express or implied) is given as to the accuracy or completeness of such information and accordingly investors should make their own informed decisions before relying on the same.

This report is not directed to, or intended for distribution to or use by, any person or entity who is a citizen or resident of or located in any locality, state, country or other jurisdiction where such distribution, publication, availability or use would be contrary to the applicable laws or regulations. By accepting this report, the recipient hereof (i) represents and warrants that it is lawfully able to receive this document under the laws and regulations of the jurisdiction in which it is located or other applicable laws and (ii) acknowledges and agrees to be bound by the limitations contained herein. Any failure to comply with these limitations may constitute a violation of applicable laws.

All the information contained herein is based upon publicly available information and has been obtained from sources that RHB believes to be reliable and correct at the time of issue of this report. However, such sources have not been independently verified by RHB and/or its affiliates and this report does not purport to contain all information that a prospective investor may require. The opinions expressed herein are RHB's present opinions only and are subject to change without prior notice. RHB is not under any obligation to update or keep current the information and opinions expressed herein or to provide the recipient with access to any additional information. Consequently, RHB does not guarantee, represent or warrant, expressly or impliedly, as to the adequacy, accuracy, reliability, fairness or completeness of the information and opinion contained in this report. Neither RHB (including its officers, directors, associates, connected parties, and/or employees) nor does any of its agents accept any liability for any direct, indirect or consequential losses, loss of profits and/or damages that may arise from the use or reliance of this research report and/or further communications given in relation to this report. Any such responsibility or liability is hereby expressly disclaimed.

Whilst every effort is made to ensure that statement of facts made in this report are accurate, all estimates, projections, forecasts, expressions of opinion and other subjective judgments contained in this report are based on assumptions considered to be reasonable and must not be construed as a representation that the matters referred to therein will occur. Different assumptions by RHB or any other source may yield substantially different results and recommendations contained on one type of research product may differ from recommendations contained in other types of research. The performance of currencies may affect the value of, or income from, the securities or any other financial instruments referenced in this report. Holders of depositary receipts backed by the securities discussed in this report assume currency risk. Past performance is not a guide to future performance. Income from investments may fluctuate. The price or value of the investments to which this report relates, either directly or indirectly, may fall or rise against the interest of investors.

This report does not purport to be comprehensive or to contain all the information that a prospective investor may need in order to make an investment decision. The recipient of this report is making its own independent assessment and decisions regarding any securities or financial instruments referenced herein. Any investment discussed or recommended in this report may be unsuitable for an investor depending on the investor's specific investment objectives and financial position. The material in this report is general information intended for recipients who understand the risks of investing in financial instruments. This report does not take into account whether an investment or course of action and any associated risks are suitable for the recipient. Any recommendations contained in this report must therefore not be relied upon as investment advice based on the recipient's personal circumstances. Investors should make their own independent evaluation of the information contained herein, consider their own investment objective, financial situation and particular needs and seek their own financial, business, legal, tax and other advice regarding the appropriateness of investing in any securities or the investment strategies discussed or recommended in this report.

This report may contain forward-looking statements which are often but not always identified by the use of words such as "believe", "estimate", "intend" and "expect" and statements that an event or result "may", "will" or "might" occur or be achieved and other similar expressions. Such forward-looking statements are based on assumptions made and information currently available to RHB and are subject to known and unknown risks, uncertainties and other factors which may cause the actual results, performance or achievement to be materially different from any future results, performance or achievement, expressed or implied by such forward-looking statements. Caution should be taken with respect to such statements and recipients of this



Malaysia Company Update

Consumer Non-cyclical | Packaging

report should not place undue reliance on any such forward-looking statements. RHB expressly disclaims any obligation to update or revise any forward-looking statements, whether as a result of new information, future events or circumstances after the date of this publication or to reflect the occurrence of unanticipated events.

The use of any website to access this report electronically is done at the recipient's own risk, and it is the recipient's sole responsibility to take precautions to ensure that it is free from viruses or other items of a destructive nature. This report may also provide the addresses of, or contain hyperlinks to, websites. RHB takes no responsibility for the content contained therein. Such addresses or hyperlinks (including addresses or hyperlinks to RHB own website material) are provided solely for the recipient's convenience. The information and the content of the linked site do not in any way form part of this report. Accessing such website or following such link through the report or RHB website shall be at the recipient's own risk.

This report may contain information obtained from third parties. Third party content providers do not guarantee the accuracy, completeness, timeliness or availability of any information and are not responsible for any errors or omissions (negligent or otherwise), regardless of the cause, or for the results obtained from the use of such content. Third party content providers give no express or implied warranties, including, but not limited to, any warranties of merchantability or fitness for a particular purpose or use. Third party content providers shall not be liable for any direct, incidental, exemplary, compensatory, punitive, special or consequential damages, costs, expenses, legal fees, or losses (including lost income or profits and opportunity costs) in connection with any use of their content.

The research analysts responsible for the production of this report hereby certifies that the views expressed herein accurately and exclusively reflect his or her personal views and opinions about any and all of the issuers or securities analysed in this report and were prepared independently and autonomously. The research analysts that authored this report are precluded by RHB in all circumstances from trading in the securities or other financial instruments referenced in the report, or from having an interest in the company(ies) that they cover.

RHB and/or its affiliates and/or their directors, officers, associates, connected parties and/or employees, may have, or have had, interests in the securities or qualified holdings, in subject company(ies) mentioned in this report or any securities related thereto and may from time to time add to or dispose of, or may be materially interested in, any such securities. Further, RHB and/or its affiliates may have, or have had, business relationships with the subject company(ies) mentioned in this report and may from time to time seek to provide investment banking or other services to the subject company(ies) referred to in this research report. As a result, investors should be aware that a conflict of interest may exist.

The contents of this report is strictly confidential and may not be copied, reproduced, published, distributed, transmitted or passed, in whole or in part, to any other person without the prior express written consent of RHB and/or its affiliates. This report has been delivered to RHB and its affiliates' clients for information purposes only and upon the express understanding that such parties will use it only for the purposes set forth above. By electing to view or accepting a copy of this report, the recipients have agreed that they will not print, copy, videotape, record, hyperlink, download, or otherwise attempt to reproduce or re-transmit (in any form including hard copy or electronic distribution format) the contents of this report. RHB and/or its affiliates accepts no liability whatsoever for the actions of third parties in this respect.

The contents of this report are subject to copyright. Please refer to Restrictions on Distribution below for information regarding the distributors of this report. Recipients must not reproduce or disseminate any content or findings of this report without the express permission of RHB and the distributors.

The securities mentioned in this publication may not be eligible for sale in some states or countries or certain categories of investors. The recipient of this report should have regard to the laws of the recipient's place of domicile when contemplating transactions in the securities or other financial instruments referred to herein. The securities discussed in this report may not have been registered in such jurisdiction. Without prejudice to the foregoing, the recipient is to note that additional disclaimers, warnings or qualifications may apply based on geographical location of the person or entity receiving this report.

RESTRICTIONS ON DISTRIBUTION

Malaysia

This report is issued and distributed in Malaysia by RHB Research Institute Sdn Bhd. The views and opinions in this report are our own as of the date hereof and is subject to change. If the Financial Services and Markets Act of the United Kingdom or the rules of the Financial Conduct Authority apply to a recipient, our obligations owed to such recipient therein are unaffected. RHB Research Institute Sdn Bhd has no obligation to update its opinion or the information in this report.

Thailand

This report is issued and distributed in the Kingdom of Thailand by RHB Securities (Thailand) PCL, a licensed securities company that is authorised by the Ministry of Finance, regulated by the Securities and Exchange Commission of Thailand and is a member of the Stock Exchange of Thailand. The Thai Institute of Directors Association has disclosed the Corporate Governance Report of Thai Listed Companies made pursuant to the policy of the Securities and Exchange Commission of Thailand. RHB Securities (Thailand) PCL does not endorse, confirm nor certify the result of the Corporate Governance Report of Thai Listed Companies.



Consumer Non-cyclical | Packaging

Indonesia

This report is issued and distributed in Indonesia by PT RHB Securities Indonesia. This research does not constitute an offering document and it should not be construed as an offer of securities in Indonesia. Any securities offered or sold, directly or indirectly, in Indonesia or to any Indonesian citizen or corporation (wherever located) or to any Indonesian resident in a manner which constitutes a public offering under Indonesian laws and regulations must comply with the prevailing Indonesian laws and regulations.

Singapore

This report is issued and distributed in Singapore by RHB Research Institute Singapore Pte Ltd and it may only be distributed in Singapore to accredited investors, expert investors and institutional investors as defined in the Financial Advisers Regulations and the Securities and Futures Act (Chapter 289), as amended from time to time. By virtue of distribution to these categories of investors, RHB Research Institute Singapore Pte Ltd and its representatives are not required to comply with Section 36 of the Financial Advisers Act (Chapter 110) (Section 36 relates to disclosure of RHB Research Institute Singapore Pte Ltd 's interest and/or its representative's interest in securities). Recipients of this report in Singapore may contact RHB Research Institute Singapore Pte Ltd in respect of any matter arising from or in connection with the report.

Hong Kong

This report is issued and distributed in Hong Kong by RHB Securities Hong Kong Limited (興業僑豐證券有限公司) (CE No.: ADU220) ("RHBSHK") which is licensed in Hong Kong by the Securities and Futures Commission for Type 1 (dealing in securities) and Type 4 (advising on securities) regulated activities. Any investors wishing to purchase or otherwise deal in the securities covered in this report should contact RHB Securities Hong Kong Limited.

United States

This report was prepared by RHB and is being distributed solely and directly to "major" U.S. institutional investors as defined under, and pursuant to, the requirements of Rule 15a-6 under the U.S. Securities and Exchange Act of 1934, as amended (the "Exchange Act"). RHB is not registered as a broker-dealer in the United States and does not offer brokerage services to U.S. persons. Any order for the purchase or sale of the securities discussed herein that are listed on Bursa Malaysia Securities Berhad must be placed with and through Auerbach Grayson ("AG"). Any order for the purchase or sale of all other securities discussed herein must be placed with and through such other registered U.S. broker-dealer as appointed by RHB from time to time as required by the Exchange Act Rule 15a-6.

This report is confidential and not intended for distribution to, or use by, persons other than the recipient and its employees, agents and advisors, as applicable.

Additionally, where research is distributed via Electronic Service Provider, the analysts whose names appear in this report are not registered or qualified as research analysts in the United States and are not associated persons of Auerbach Grayson AG or such other registered U.S. broker-dealer as appointed by RHB from time to time and therefore may not be subject to any applicable restrictions under Financial Industry Regulatory Authority ("FINRA") rules on communications with a subject company, public appearances and personal trading.

Investing in any non-U.S. securities or related financial instruments discussed in this research report may present certain risks. The securities of non-U.S. issuers may not be registered with, or be subject to the regulations of, the U.S. Securities and Exchange Commission. Information on non-U.S. securities or related financial instruments may be limited. Foreign companies may not be subject to audit and reporting standards and regulatory requirements comparable to those in the United States.

The financial instruments discussed in this report may not be suitable for all investors.

Transactions in foreign markets may be subject to regulations that differ from or offer less protection than those in the United States.

OWNERSHIP AND MATERIAL CONFLICTS OF INTEREST

Malaysia

RHB does not have qualified shareholding (1% or more) in the subject company (ies) covered in this report except for:

a) -

RHB and/or its subsidiaries are not liquidity providers or market makers for the subject company (ies) covered in this report except for:

a) -

RHB and/or its subsidiaries have not participated as a syndicate member in share offerings and/or bond issues in securities covered in this report in the last 12 months except for:

a) -

RHB has not provided investment banking services to the company/companies covered in this report in the last 12 months except for:

a) -



Thailand

RHB Securities (Thailand) PCL and/or its directors, officers, associates, connected parties and/or employees, may have, or have had, interests and/or commitments in the securities in subject company(ies) mentioned in this report or any securities related thereto. Further, RHB Securities (Thailand) PCL may have, or have had, business relationships with the subject company(ies) mentioned in this report. As a result, investors should exercise their own judgment carefully before making any investment decisions.

Indonesia

PT RHB Securities Indonesia is not affiliated with the subject company(ies) covered in this report both directly or indirectly as per the definitions of affiliation above.

Pursuant to the Capital Market Law (Law Number 8 Year 1995) and the supporting regulations thereof, what constitutes as affiliated parties are as follows:

- 1. Familial relationship due to marriage or blood up to the second degree, both horizontally or vertically;
- 2. Affiliation between parties to the employees, Directors or Commissioners of the parties concerned;
- 3. Affiliation between 2 companies whereby one or more member of the Board of Directors or the Commissioners are the same;
- 4. Affiliation between the Company and the parties, both directly or indirectly, controlling or being controlled by the Company;
- 5. Affiliation between 2 companies which are controlled, directly or indirectly, by the same party; or
- 6. Affiliation between the Company and the main Shareholders.

PT RHB Securities Indonesia is not an insider as defined in the Capital Market Law and the information contained in this report is not considered as insider information prohibited by law.

Insider means:

- a. a commissioner, director or employee of an Issuer or Public Company;
- b. a substantial shareholder of an Issuer or Public Company;
- c. an individual, who because of his position or profession, or because of a business relationship with an Issuer or Public Company, has access to inside information; and
- d. an individual who within the last six months was a Person defined in letters a, b or c, above.

Singapore

RHB Research Institute Singapore Pte Ltd and/or its subsidiaries and/or associated companies do not make a market in any securities covered in this report, except for:

(a) -

The staff of RHB Research Institute Singapore Pte Ltd and its subsidiaries and/or its associated companies do not serve on any board or trustee positions of any issuer whose securities are covered in this report, except for:

(a) -

RHB Research Institute Singapore Pte Ltd and/or its subsidiaries and/or its associated companies do not have and have not within the last 12 months had any corporate finance advisory relationship with the issuer of the securities covered in this report or any other relationship (including a shareholding of 1% or more in the securities covered in this report) that may create a potential conflict of interest, except for:

(a) -

Hong Kong

RHBSHK or any of its group companies may have financial interests in in relation to an issuer or a new listing applicant (as the case may be) the securities in respect of which are reviewed in the report, and such interests aggregate to an amount equal to or more than (a) 1% of the subject company's market capitalization (in the case of an issuer as defined under paragraph 16 of the Code of Conduct for Persons Licensed by or Registered with the Securities and Futures Commission (the "Code of Conduct"); and/or (b) an amount equal to or more than 1% of the subject company's issued share capital, or issued units, as applicable (in the case of a new listing applicant as defined in the Code of Conduct). Further, the analysts named in this report or their associates may have financial interests in relation to an issuer or a new listing applicant (as the case may be) in the securities which are reviewed in the report.



Malaysia Company Update

Consumer Non-cyclical | Packaging

RHBSHK or any of its group companies may make a market in the securities covered by this report.

RHBSHK or any of its group companies may have analysts or their associates, individual(s) employed by or associated with RHBSHK or any of its group companies serving as an officer of the company or any of the companies covered by this report.

RHBSHK or any of its group companies may have received compensation or a mandate for investment banking services to the company or any of the companies covered by this report within the past 12 months.

Note: The reference to "group companies" above refers to a group company of RHBSHK that carries on a business in Hong Kong in (a) investment banking; (b) proprietary trading or market making; or (c) agency broking, in relation to securities listed or traded on The Stock Exchange of Hong Kong Limited.

Kuala Lumpur

Hong Kong

19 Des Voeux Road

Central, Hong Kong

Tel: +(852) 2525 1118

RHB Research Institute Sdn Bhd

Level 11, Tower One, RHB Centre Jalan Tun Razak Kuala Lumpur Malaysia

Tel: +(60) 3 9280 2185 Fax: +(60) 3 9284 8693 RHB Securities Hong Kong Ltd. **RHB Research Institute Singapore** 12th Floor Pte Ltd. World-Wide House

10 Collyer Quay #09-08 Ocean Financial Centre Singapore 049315 Tel: +(65) 6533 1818

Singapore

Fax: +(65) 6532 6211

Jakarta

Fax: +(852) 2810 0908 Shanghai

Bangkok

PT RHB Securities Indonesia

Wisma Mulia, 20th Floor Jl. Jenderal Gatot Subroto No. 42 Jakarta 12710, Indonesia Tel: +(6221) 2783 0888 Fax: +(6221) 2783 0777

RHB (China) Investment Advisory Co. Ltd.

Suite 4005, CITIC Square 1168 Nanjing West Road Shanghai 20041 China

Tel: +(8621) 6288 9611 Fax: +(8621) 6288 9633

RHB Securities (Thailand) PCL

10th Floor, Sathorn Square Office Tower 98, North Sathorn Road, Silom Bangrak, Bangkok 10500 Thailand

Tel: +(66) 2 862 9999 Fax: +(66) 2 862 9799

